swagelok.com

An Installer's Pocket Guide for VCR[®] Metal Gasket Face Seal Fittings and Micro-Fit[®] Weld Fittings



Swagelok

Table of Contents

Introduction	4
VCR Metal Gasket Face Seal Fittings	
Technical Data	. 5
Typical VCR Assemblies	. 6
Glands	. 7
Bodies	12
Welded Assemblies	18
Nuts, Caps, and Plugs	
High-Flow Connections.	
Gaskets	
Flow Restrictors	
Lock and Tag Devices	
Installation	27
Micro-Fit Weld Fittings Unions, Elbows, Tees, Crosses	31
Swagelok Tube Fittings	37
Swagelok Tubing Products	37
Swagelok Welding System	37

Introduction

Swagelok[®] fittings provide consistent, high-quality performance in a wide variety of applications. This easy-to-use pocket guide was designed to give you the reference information you need in compact form. It includes a variety of helpful information and tools to help make your fitting selection experience as seamless as possible. For the most current information, please contact your authorized Swagelok sales and service center or visit our website at swagelok.com.

About Swagelok Company

Swagelok Company is an approximately \$2 billion privately held developer of fluid system products, assemblies, and services for the oil and gas, chemical and petrochemical, semiconductor, and transportation industries. Headquartered in Solon, Ohio, U.S.A., Swagelok serves customers through 200 sales and service centers in 70 countries, supported by the expertise of 5,500 corporate associates at 20 manufacturing facilities and five global technology centers.

For more information or assistance please contact your authorized Swagelok sales and service center or visit our website at www.swagelok.com.

4

Micro-Fit Weld Fittings

Technical Data

For product technical data, including pressuretemperature ratings and materials of construction, see the Swagelok *VCR Metal Gasket Face Seal Fittings* catalog, <u>MS-01-24</u>.

Testing

The VCR fitting design has been helium leak tested to a maximum leak rate of 4×10^{-9} std cm³/s with silver-plated and copper gaskets and to a maximum leak rate of 4×10^{-11} std cm³/s with unplated gaskets.

Cleaning

Components are cleaned to remove oil, grease, and loose particles. For more information, see Swagelok *Standard Cleaning and Packaging* (SC-10), <u>MS-06-62</u>.

Ultrahigh-Purity Processing

A variety of VCR face seal glands and bodies is available with controlled surface finishes, electopolished, and specially cleaned to meet ultrahigh-purity system requirements. For more information, see Swagelok *Ultrahigh-Purity Process Specification (SC-01)*, <u>MS-06-61</u>.

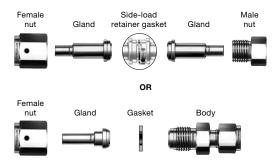
Plating

VCR female nuts are silver plated. Avoid chemical processes used for cleaning, electropolishing, and passivation that will remove plating. If the plating is damaged or removed, thread galling will occur, damaging fitting components and preventing a proper seal.

VCR Metal Gasket Face Seal Fittings

Typical VCR Assemblies

VCR assemblies are made up of four or five basic components.



Ordering Information and Dimensions

- Dimensions are for reference only and are subject to change.
- To order fittings manufactured in accordance with Swagelok Ultrahigh-Purity Process Specification (SC-01), <u>MS-06-61</u>, add P to the ordering number.

Example: 6LV-4-VCR-3-4TB7P

Glands

Short Tube Butt Weld



Tube Size	VCR Size in.	Ordering Number	Length
		Dimensions, in. (mm)	
1/8	1/8	6LV-2-VCR-3S-2TB7®	1.08 (27.4)
1/0	1/4	6LV-4-VCR-3S-2TB7	1.10 (27.9)
		6LV-4-VCR-3S-4TB2	0.60 (15.2)
1/4	1/4	6LV-4-VCR-3S-4TB3	0.72 (18.3)
1/4		6LV-4-VCR-3S-4TB7	1.10 (27.9)
	1/2	6LV-8-VCR-3S-4TB7	1.12 (28.4)
3/8	1/2	6LV-8-VCR-3S-6TB2	0.62 (15.7)
3/6	1/2	6LV-8-VCR-3S-6TB7	1.12 (28.4)
		6LV-8-VCR-3S-8TB2	0.62 (15.7)
1/2	1/2	6LV-8-VCR-3S-8TB3	0.74 (18.8)
		6LV-8-VCR-3S-8TB7	1.12 (28.4)
		Dimensions, mm (in.)	
6	1/4	6LV-4-VCR-3S-6MTB7	29.5 (1.16)
8	1/4	6LV-4-VCR-3S-8MTB7	29.5 (1.16)
10	1/2	6LV-8-VCR-3S-10MTB7	29.5 (1.16)
12	1/2	6LV-8-VCR-3S-12MTB7	29.5 (1.16)
18	3/4	6LV-12-VCR-3S-18MTB7	31.0 (1.22)

① Not designed for gasket retainer assembly.

Glands

VCR Metal Gasket Face Seal Fittings

Long	Tube	Butt	Weld
			-T

Tube Size	VCR Size in.	Ordering Number	Length		
		Dimensions, in. (mm)			
1/8	1/8	6LV-2-VCR-3-2TB7 [®]	1.42 (36.1)		
		6LV-4-VCR-3-4TB2	1.20 (30.5)		
	1/4	6LV-4-VCR-3-02205	1.31 (33.3)		
1/4	1/4	6LV-4-VCR-3-4TB3	1.32 (33.5)		
		6LV-4-VCR-3-4TB7	1.70 (43.2)		
	1/2	6LV-8-VCR-3-4TB7	1.80 (45.7)		
3/8	1/2	6LV-8-VCR-3-6TB2	1.29 (32.8)		
3/6	1/2	6LV-8-VCR-3-6TB7	1.79 (45.5)		
		6LV-8-VCR-3-8TB2	1.29 (32.8)		
1/2	1/2	6LV-8-VCR-3-8TB3	1.41 (35.8)		
		6LV-8-VCR-3-8TB7	1.79 (45.5)		
3/4	3/4	6LV-12-VCR-3-12TB7	2.03 (51.6)		
1	1	6LV-16-VCR-3-16TB7	2.32 (58.9)		
	Dimensions, mm (in.)				
6	1/4	6LV-4-VCR-3-6MTB7	43.2 (1.70)		
8	1/4	6LV-4-VCR-3-8MTB7	43.2 (1.70)		
10	1/2	6LV-8-VCR-3-10MTB7	45.5 (1.79)		
12	1/2	6LV-8-VCR-3-12MTB7	45.5 (1.79)		
18	3/4	6LV-12-VCR-3-18MTB7	51.6 (2.03)		

Not designed for gasket retainer assembly.

Short Automatic Tube Butt Weld



Tube Size	VCR Size in.	Ordering Number	Length
		Dimensions, in. (mm)	
1/4	1/4	316L-4-VCR-3AS	1.12 (28.4)
3/8	1/2	316L-8-VCR-3AS6	1.15 (29.2)
1/2	1/2	316L-8-VCR-3AS	1.16 (29.5)
	Dimensions, mm (in.)		
6	1/4	316L-4-VCR-3-6MAS	30.0 (1.18)
8	1/4	316L-4-VCR-3-8MAS	30.2 (1.19)
10	1/2	316L-8-VCR-3-10MAS	31.0 (1.22)
12	1/2	316L-8-VCR-3-12MAS	30.5 (1.20)

Long Automatic Tube Butt Weld



Tube Size	VCR Size in.	Ordering Number	Length
		Dimensions, in. (mm)	
1/4	1/4	316L-4-VCR-3A	1.72 (43.7)
1/4	1/2	316L-8-VCR-3A4	1.82 (46.2)
3/8	1/2	316L-8-VCR-3A6	1.82 (46.2)
1/2	1/2	316L-8-VCR-3A	1.83 (46.5)
3/4	3/4	316L-12-VCR-3A	2.07 (52.6)
1	1	316L-16-VCR-3A	2.57 (65.3)
		Dimensions, mm (in.)	
6	1/4	316L-4-VCR-3-6MA	43.7 (1.72)
12	1/2	316L-8-VCR-3-12MA	46.5 (1.83)
18	3/4	316L-12-VCR-3-18MA	52.6 (2.07)

VCR Metal Gasket Face Seal Fittings

Glands Socket Weld



Tube Socket Size	VCR Size	Ordering Number	Length
	E	Dimensions, in. (mm)	
1/16	1/8	SS-1-VCR-3 ⁰²	0.70 (17.8)
1/8	1/8	SS-2-VCR-3®	0.70 (17.8)
1/4	1/4	SS-4-VCR-3	1.31 (33.3)
3/8	1/2	SS-6-VCR-3 [®]	1.50 (38.1)
1/2	1/2	SS-8-VCR-3	1.50 (38.1)
5/8	5/8	SS-10-VCR-3	1.56 (39.6)
3/4	3/4	SS-12-VCR-3	2.00 (50.8)
1	1	SS-16-VCR-3	2.22 (56.4)

1 Uses 1/8 in. gasket and nut.

② Not designed for gasket retainer assembly.

3 Uses 1/2 in. gasket and nut.

Reducing Socket Weld

Tube Socket Size	VCR Size	Ordering Number	Length
Dimensions, in. (mm)			
1/8	1/4	SS-4-VCR-3-2TSW	1.31 (33.3)
1/4	1/2	SS-8-VCR-3-4TSW	1.50 (38.1)

Short Socket Weld



Tube Socket Size	VCR Size	Ordering Number	Length
	Dimensions, in. (mm)		
1/4 1/4	1/4	SS-4-VCR-350LG	0.50 (12.7)
1/4	1/4	SS-4-VCR-375LG	0.75 (19.1)

Glands

Male Weld



Tube Size	VCR Size	Ordering Number	Length
		Dimensions, in. (mm)	
1/8	1/8	SS-2-VCR-3-2MTW [®]	0.70 (17.8)
1/0	1/4	SS-4-VCR-3-2MTW	1.31 (33.3)
1/4	1/4	SS-4-VCR-3-4MTW	1.31 (33.3)
1/4	1/2	SS-8-VCR-3-4MTW	1.50 (38.1)
3/8	1/2	SS-8-VCR-3-6MTW	1.50 (38.1)
1/2	1/2	SS-8-VCR-3-8MTW	1.50 (38.1)
3/4	3/4	SS-12-VCR-3-12MTW	2.00 (50.8)
1	1	SS-16-VCR-3-16MTW	2.22 (56.4)

① Not designed for gasket retainer assembly.

Tube Adapter



Tube Size	VCR Size	Ordering Number	Length
	Dimensions, in. (mm)		
1/4	1/4	SS-4-VCR-3-4TA	1.62 (41.0)
3/8	1/2	SS-8-VCR-3-6TA	1.81 (46.0)
1/2	1/2	SS-8-VCR-3-8TA	1.94 (49.3)

Blind (Undrilled)



VCR Size	Ordering Number	Length
	Dimensions, in. (mm)
1/8	SS-2-VCR-3-BL®	0.70 (17.8)
1/4	SS-4-VCR-3-BL	1.31 (33.3)
1/2	SS-8-VCR-3-BL	1.50 (38.1)
3/4	SS-12-VCR-3-BL	2.00 (50.8)
1	SS-16-VCR-3-BL	2.22 (56.4)

1 Not designed for gasket retainer assembly.

Bodies

Male NPT Connector[®]



NPT Size in.	VCR Size in.	Ordering Number
1/16	1/8	SS-2-VCR-1-1®
1/8	1/8	SS-2-VCR-1-2 [∞]
1/0	1/4	SS-4-VCR-1-2
	1/4	SS-4-VCR-1-4
1/4	1/2	SS-8-VCR-1-4
3/8	1/2	SS-8-VCR-1-6
1/2	1/2	SS-8-VCR-1-8
3/4	3/4	SS-12-VCR-1-12
1	1	SS-16-VCR-1-16

Select male connectors are available with ISO/BSP tapered thread (RT) ends. Contact your authorized Swagelok sales and service center.

- VCR components with fixed threads must remain stationary during installation. These fitting connections should be assembled only to glands with rotating male or female threaded nuts.
- ② Not designed for gasket retainer assembly.

NPT Size in.	VCR Size in.	Ordering Number
1/4	1/4	SS-4-VCR-A1-4M
	1/2	SS-8-VCR-A1-4M

VCR components with fixed threads must remain stationary during installation. These fitting connections should be assembled only to glands with rotating male or female threaded nuts.

Straight Thread Size	VCR Size in.	Ordering Number
9/16-18	1/4	SS-4-VCR-1-00032
7/8-14	1/2	SS-8-VCR-1-00176
9/16-18	1/2	SS-8-VCR-1-01081

VCR components with fixed threads must remain stationary during installation. These fitting connections should be assembled only to glands with rotating male or female threaded nuts.

Micro-Fit Weld Fittings

Male NPT Bulkhead Connector[®]



Straight Thread O-Ring Seal Male Connector®



Female NPT Connector[®]



NPT Size in.	VCR Size in.	Ordering Number
1/16	1/8	SS-2-VCR-7-1 [®]
1/8	1/8	SS-2-VCR-7-2®
1/6	1/4	SS-4-VCR-7-2
1/4	1/4	SS-4-VCR-7-4
3/8	1/2	SS-8-VCR-7-6
1/2	1/2	SS-8-VCR-7-8
3/4	3/4	SS-12-VCR-7-12
1	1	SS-16-VCR-7-16

① VCR components with fixed threads must remain stationary during installation. These fitting connections should be assembled only to glands with rotating male or female threaded nuts.

② Not designed for gasket retainer assembly.

Swagelok Tube Fitting Connector®



Tube Size in.	VCR Size in.	Ordering Number
1/8	1/4	SS-4-VCR-6-200
1/4	1/4	SS-4-VCR-6-400
3/8	1/2	SS-8-VCR-6-600
1/2	1/2	SS-8-VCR-6-810

① VCR components with fixed threads must remain stationary during installation. These fitting connections should be assembled only to glands with rotating male or female threaded nuts.

Swagelok Tube Fitting Bulkhead Connector[®]



Tube Size in.	VCR Size in.	Ordering Number
	1/4	SS-4-VCR-A1-400
1/4		SS-4-VCR-A1S-400
3/8	1/2	SS-8-VCR-A1-600
1/2	1/2	SS-8-VCR-A1-810

① VCR components with fixed threads must remain stationary during installation. These fitting connections should be assembled only to glands with rotating male or female threaded nuts.

Bodies

Male Union[®]



VCR Size in.	Ordering Number
1/8	SS-2-VCR-6-DM [®]
1/4	SS-4-VCR-6-DM
1/2	SS-8-VCR-6-DM
3/4	SS-12-VCR-6-DM
1	SS-16-VCR-6-DM

VCR components with fixed threads must remain stationary during installation. These fitting connections should be assembled only to glands with rotating male or female threaded nuts.

② Not designed for gasket retainer assembly.





VCR Size in.	VCR Size in.	Ordering Number
1/4	1/8	SS-4-VCR-6-DM-2 [∞]
1/2	1/4	SS-8-VCR-6-DM-4

VCR components with fixed threads must remain stationary during installation. These fitting connections should be assembled only to glands with rotating male or female threaded nuts.

② Not designed for gasket retainer assembly.

Male Bulkhead Union®



VCR Size in.	Ordering Number
1/4	SS-4-VCR-61
	SS-4-VCR-61S
1/2	SS-8-VCR-61
	SS-8-VCR-61S

VCR components with fixed threads must remain stationary during installation. These fitting connections should be assembled only to glands with rotating male or female threaded nuts. Tube Butt Weld Bulkhead Connector[®]



Tube Size in.	VCR Size in.	Ordering Number
1/4	1/4	6LV-4-VCR-61-4TB7
	1/4	6LV-4-VCR-61S-4TB7

VCR components with fixed threads must remain stationary during installation. These fitting connections should be assembled only to glands with rotating male or female threaded nuts.

Coupling



VCR Size in.	Ordering Number
1/8	SS-2-VCR-CG
1/4	SS-4-VCR-CG
1/2	SS-8-VCR-CG
3/4	SS-12-VCR-CG
1	SS-16-VCR-CG

Female Reducing Union®



VCR Size in.	VCR Size in.	Ordering Number
1/4	1/8	SS-4-VCR-6-DF-2
1/2	1/4	SS-8-VCR-6-DF-4

VCR components with fixed threads must remain stationary during installation. These fitting connections should be assembled only to glands with rotating male or female threaded nuts.

Bodies *Reducing*

Adapter [®]	

VCR Size in.	VCR Size in.	Ordering Number
1/8	1/4	SS-2-VCR-7-4VCRF [∞]
1/4	1/2	SS-4-VCR-7-8VCRF

- VCR components with fixed threads must remain stationary during installation. These fitting connections should be assembled only to glands with rotating male or female threaded nuts.
- ② Not designed for gasket retainer assembly.

Reducing Bushing[®]



VCR Size in.	VCR Size in.	Ordering Number
1/4	1/8	SS-4-VCR-7-2VCRF
1/2	1/4	SS-8-VCR-7-4VCRF

① VCR components with fixed threads must remain stationary during installation. These fitting connections should be assembled only to glands with rotating male or female threaded nuts.

Male	NPT	
Elbov	N 1	



NPT Size in.	VCR Size in.	Ordering Number
1/8	1/4	SS-4-VCR-2-2
1/4	1/4	SS-4-VCR-2-4
3/8	1/2	SS-8-VCR-2-6
1/2	1/2	SS-8-VCR-2-8

VCR components with fixed threads must remain stationary during installation. These fitting connections should be assembled only to glands with rotating male or female threaded nuts.

Bodies

Union Elbow®



VCR Size in.	Ordering Number
1/8	SS-2-VCR-9 [®]
1/4	SS-4-VCR-9
1/2	SS-8-VCR-9
3/4	SS-12-VCR-9
1	SS-16-VCR-9

- VCR components with fixed threads must remain stationary during normal installation. These fitting connections should be assembled only to glands with rotating male or female threaded nuts.
- ② Not designed for gasket retainer assembly.

Union Tee®



VCR Size in.	Ordering Number
1/8	SS-2-VCR-T®
1/4	SS-4-VCR-T
1/2	SS-8-VCR-T
3/4	SS-12-VCR-T
1	SS-16-VCR-T

- ① VCR components with fixed threads must remain stationary during normal installation. These fitting connections should be assembled only to glands with rotating male or female threaded nuts.
- ② Not designed for gasket retainer assembly.

Union Cross[®]



VCR Size in.	Ordering Number
1/8	SS-2-VCR-CS [∞]
1/4	SS-4-VCR-CS
1/2	SS-8-VCR-CS
3/4	SS-12-VCR-CS
1	SS-16-VCR-CS

- ① VCR components with fixed threads must remain stationary during normal installation. These fitting connections should be assembled only to glands with rotating male or female threaded nuts.
- ② Not designed for gasket retainer assembly.

Welded Assemblies



NPT Size in.	VCR Size in.	Ordering Number
1/8	1/4	SS-4-WVCR-1-2
1/4	1/4	SS-4-WVCR-1-4
3/8	1/2	SS-8-WVCR-1-6
1/2	1/2	SS-8-WVCR-1-8

Female NPT Connector



NPT Size in.	VCR Size in.	Ordering Number
1/4	1/4	SS-4-WVCR-7-4
3/8	1/2	SS-8-WVCR-7-6
1/2	1/2	SS-8-WVCR-7-8





Tube Size in.	VCR Size in.	Ordering Number
1/4	1/4	SS-4-WVCR-6-400
3/8	1/4	SS-4-WVCR-6-600
1/2	1/2	SS-8-WVCR-6-810

Rotating Female Union



VCR Size in.	Ordering Number
1/4	SS-4-WVCR-6-DF
1/2	SS-8-WVCR-6-DF

Micro-Fit Weld Fittings

Nuts, Caps, and Plugs

Female Nut



VCR Size in.	Ordering Number
1/8	SS-2-VCR-1
1/4	SS-4-VCR-1
1/2	SS-8-VCR-1
5/8	SS-10-VCR-1
3/4	SS-12-VCR-1
1	SS-16-VCR-1

Male Nut



VCR Size in.	Ordering Number
1/8	SS-2-VCR-4
1/4	SS-4-VCR-4®
1/2	SS-8-VCR-4
5/8	SS-10-VCR-4
3/4	SS-12-VCR-4
1	SS-16-VCR-4

 A taper at the hex end allows the nut to move around 90° tube bends.

Short Male Nut



VCR Size in.	Ordering Number	Length in. (mm)
1/4	SS-4-VCR-454NC	0.54 (13.7)
	SS-4-VCR-465NC	0.65 (16.5)

Split-Nut Assemblies



VCR Size in.	Split Nut Type	Ordering Number
1/4	Female	SS-4-VCR-1-SN
	Male	SS-4-VCR-4-SN

Nuts, Caps, and Plugs

VCR Metal Gasket Face Seal Fittings



VCR Size in.	Ordering Number
1/8	SS-2-VCR-CP
1/4	SS-4-VCR-CP
1/2	SS-8-VCR-CP
3/4	SS-12-VCR-CP
1	SS-16-VCR-CP

Cap with Lanyard



VCR Size in.	Ordering Number
1/4	SS-4-VCR-CP-BP
1/2	SS-8-VCR-CP-BP





VCR Size in.	Ordering Number
1/8	SS-2-VCR-P [®]
1/4	SS-4-VCR-P [∞]
1/2	SS-8-VCR-P
3/4	SS-12-VCR-P
1	SS-16-VCR-P

- Not designed for gasket retainer assembly.
- Also available as a rotatable plug.
 Ordering number: SS-4-VCR-RP

Plug with Lanyard



VCR Size in.	Ordering Number
1/4	SS-4-VCR-BP
1/2	SS-8-VCR-BP

High-Flow Connections "H" Type VCR Face Seal Fittings

- Compatible with 1/4 in. VCR connections
- Designed for use with Swagelok highflow diaphragm valves and gas regulators
- Use 1/4 in. side-load retainer style gasket for uniform flow. See page 24.

Glands

Tube Butt Weld



Tube Size in.	VCR Size in.	Ordering Number
3/8	1/4	6LV-4-HVCR-360SR
		6LV-4-HVCR-3-1.19SR
		6LV-4-HVCR-3-1.31SR

Bodies

Tube Butt Weld



Tube Size in.	VCR Size in.	Ordering Number
3/8	1/4	6LV-4-HVCR-1-6TB7

Automatic Tube Weld



Tube Size in.	VCR Size in.	Ordering Number
3/8	1/4	316L-4-HVCR-1A6

Micro-Fit Weld Fittings

High-Flow Connections "H" Type VCR Face Seal Fittings

Bodies

Bulkhead Connector



Tube Size in.	VCR Size in.	Ordering Number
3/8	1/4	316L-4-HVCR-61-6TB7

Union Elbow



VCR Size in.	Ordering Number
1/4	SS-4-HVCR-9

Union Tee



VCR Size in.	Ordering Number
1/4	SS-4-HVCR-T

Nuts

Female Nut



Male Nut



VCR Size in.	Ordering Number
1/4	SS-4-HVCR-1SR
	SS-4-HVCR-1

VCR Size in.	Ordering Number
1/4	SS-4-HVCR-4SR

Gaskets

Specify gasket material by adding a material designator to the basic ordering number.

Material	Designator	Example
Nickel	NI	NI-4-VCR-2-VS
316L stainless steel	SS	SS-4-VCR-2-VS
Copper	CU®	CU-4-VCR-2

Nickel and copper gasket retainer assemblies use a 316 stainless steel retainer.

① Copper gaskets are unplated. However, to order, add CU to a basic ordering number for silver-plated gaskets. Example: CU-4-VCR-2. Side-load retainer style gaskets are not available in copper.

Nonretained



VCR Size	Basic Ordering Number	
in.	Silver-Plated	Unplated
1/8	-2-VCR-2	-2-VCR-2-VS
1/4	-4-VCR-2	-4-VCR-2-VS
1/2	-8-VCR-2	-8-VCR-2-VS
5/8	-10-VCR-2	-10-VCR-2-VS
3/4	-12-VCR-2	-12-VCR-2-VS
1	-16-VCR-2	-16-VCR-2-VS

Gasket Retainer Assembly



VCR Size	Basic Ordering Number	
in.	Silver-Plated	Unplated
1/4	-4-VCR-2-GR	-4-VCR-2-GR-VS
1/2	-8-VCR-2-GR	-8-VCR-2-GR-VS
3/4	-12-VCR-2-GR	-12-VCR-2-GR-VS
1	-16-VCR-2-GR	-16-VCR-2-GR-VS

Gaskets

Side-Load Retainer



VCR Size in.	Basic Ordering Number
1/4	-4-VCR-2-ZC-VS
1/2	-8-VCR-2-ZC-VS

Side-Load Installation Tool and Tray

Tool

- Makes gasket handling easy, preserves cleanliness
- Enables gasket installation where space is limited
- Is used to easily remove gaskets from storage tray

Tray (includes 30 gaskets)

- Keeps gaskets secure
- Keeps gaskets aligned for easy removal with sideload gasket tool
- Cleaned and packaged in accordance with Swagelok Ultrahigh-Purity Process Specification (SC-01), MS-06-61



Description	Ordering Number
Installation tool	MS-4-VCR-ZC-TL
Tray (nickel gaskets)	NI-4-VCR-2-ZCT-VS
Tray (SS gaskets)	SS-4-VCR-2-ZCT-VS

Micro-Fit Weld Fittings

Flow Restrictors

This product can be used in liquid or gas delivery systems where repeatable flow reduction or limiting is required.



 Electropolished, cleaned, and packaged in accordance with Swagelok Ultrahigh-Purity Process Specification (SC-01), <u>MS-06-61</u>

Orifice in. (mm)	Ordering Number
0.010 (0.254)	6LV-4-VCR-6-DM-010P
0.012 (0.305)	6LV-4-VCR-6-DM-012P
0.015 (0.381)	6LV-4-VCR-6-DM-015P
0.017 (0.432)	6LV-4-VCR-6-DM-017P
0.020 (0.508)	6LV-4-VCR-6-DM-020P
0.023 (0.584)	6LV-4-VCR-6-DM-023P
0.025 (0.635)	6LV-4-VCR-6-DM-025P
0.026 (0.660)	6LV-4-VCR-6-DM-026P
0.027 (0.686)	6LV-4-VCR-6-DM-027P
0.030 (0.762)	6LV-4-VCR-6-DM-030P
0.035 (0.889)	6LV-4-VCR-6-DM-035P
0.040 (1.016)	6LV-4-VCR-6-DM-040P
0.045 (1.143)	6LV-4-VCR-6-DM-045P
0.050 (1.270)	6LV-4-VCR-6-DM-050P
0.055 (1.397)	6LV-4-VCR-6-DM-055P
0.060 (1.529)	6LV-4-VCR-6-DM-060P
0.065 (1.651)	6LV-4-VCR-6-DM-065P
0.070 (1.778)	6LV-4-VCR-6-DM-070P
0.075 (1.905)	6LV-4-VCR-6-DM-075P
0.080 (2.032)	6LV-4-VCR-6-DM-080P
0.085 (2.159)	6LV-4-VCR-6-DM-085P
0.090 (2.286)	6LV-4-VCR-6-DM-090P
0.093 (2.362)	6LV-4-VCR-6-DM-093P
0.095 (2.413)	6LV-4-VCR-6-DM-095P
0.100 (2.540)	6LV-4-VCR-6-DM-100P

Lock and Tag Devices

These devices help prevent unintentional disassembly of VCR connections. Additionally, both devices include a wire hole to allow for a tag to support identification and quality verification programs.

Fitting Lock Device

This device is intended for use on Swagelok VCR metal gasket face seal assemblies with standard male and female nuts.



VCR Size in.	Ordering Number
1/4	SS-4-VCR-FLC
1/2	SS-8-VCR-FLC

Fitting Lock Device for Valves

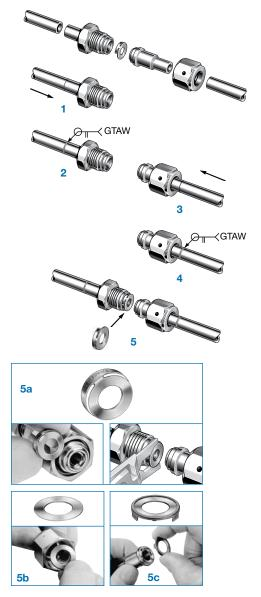
This device is intended for use on Swagelok valves with integrally machined male VCR metal gasket face seal end connections.



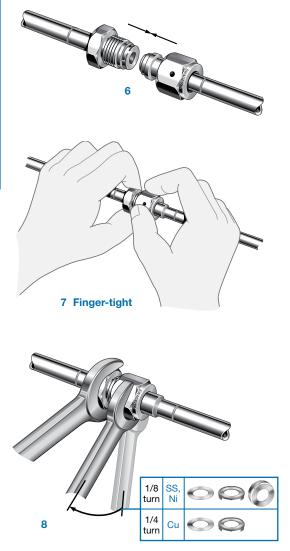
VCR Size in.	Ordering Number
1/4	SS-4-VCR-VLC
1/2	SS-8-VCR-VLC

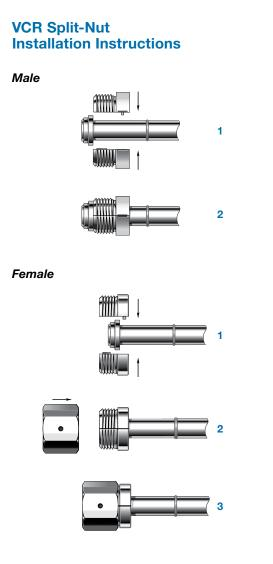
Micro-Fit Weld Fittings

VCR Fitting Installation Instructions



VCR Fitting Installation Instructions





Micro-Fit Weld Fittings

Micro-Fit (Miniature Tube Butt Weld) Fittings

Compact Design

- Accommodates tubing systems requiring miniaturization
- Allows close component spacing
- Provides flow and service ratings equal to larger weld fittings.

Technical Data

For product technical data, including pressure-temperature ratings and materials of construction, see the Swagelok *Weld Fittings* catalog, <u>MS-01-149</u>.

Cleaning and Packaging

Standard

Micro-Fit weld fittings are cleaned in accordance with Swagelok Standard Cleaning and Packaging (SC-10), MS-06-62.

Special

Micro-Fit weld fittings are available specially cleaned and packaged to ensure compliance with product cleanliness requirements as stated in ASTM G93 Level C.

To order, add **-SC11** to the ordering number. Example: 6LV-4MW-6-2**-SC11**

Photovoltaic (SC-06)

Micro-Fit weld fittings are available cleaned and packaged in accordance with Swagelok *Photovoltaic Process Specification (SC-06),* <u>MS-06-64</u>, to meet the process requirements of solar cell production.

To order, add **-SC06** to the ordering number. Example: 6LV-4MW-6-2**-SC06**

SC-06–cleaned weld fittings are available with controlled surface finishes and electropolishing. Wetted surfaces are finished to 5 μ in. (0.13 μ m) R_{a} .

To order, add **-P6** to the ordering number. Example: 6LV-4MW-6-2**-P6**

Ultrahigh-Purity

Micro-Fit weld fittings are available manufactured in accordance with Swagelok *Ultrahigh-Purity Process Specification (SC-01)*, MS-06-61. Wetted surfaces are finished to 5 μ in. (0.13 μ m) R_a . To order, add -**P** to the ordering number.

Example: 6LV-4MW-6-2-P

Oxygen Service Hazards

For more information about hazards and risks of oxygen-enriched systems, see the Swagelok *Oxygen System Safety* technical report, <u>MS-06-13</u>.

Micro-Fit Weld Fittings

Ordering Information and Dimensions

Dimensions are for reference only and are subject to change.

Reducing Union

	- 20	-		
-	-			_
_	_		_	_
_	_	2	_	

Large Tube OD in.	Small Tube OD in.	Ordering Number
1/4	1/8	6LV-4MW-6-2
3/8	1/4	6LV-6MW-6-4
1/2	1/4	6LV-8MW-6-4
1/2	3/8	6LV-8MW-6-6

90° Union Elbow



Tube OD	Ordering Number
Din	nensions, in.
1/8	6LV-2MW-9
1/4	6LV-4MW-9
3/8	6LV-6MW-9
1/2	6LV-8MW-9
Dim	ensions, mm
6	6LV-6MMW-9
8	6LV-8MMW-9
10	6LV-10MMW-9
12	6LV-12MMW-9

Reducing 90° Union Elbow



Large Tube OD	Small Tube OD	Ordering Number
Dimensions, in.		
3/8	1/4	6LV-6MW-9-4
1/2	1/4	6LV-8MW-9-4
1/2	3/8	6LV-8MW-9-6
Dimensions, mm		
8	6	6LV-8MMW-9-6M
10	6	6LV-10MMW-9-6M
12	6	6LV-12MMW-9-6M
12	8	6LV-12MMW-9-8M

Extended Leg 90° Union Elbow



Tube OD	Ordering	Leg Length	
in.	Number	А	A ₁
1/4	6LV-4MW-9-03442	0.50 (14.0)	0.76 (19.3)
	6LV-4MW-9-03443	0.56 (14.2)	0.81 (20.6)
	6LV-4MW-9-03444	0.76 (19.3)	
	6LV-4MW-9-03445	0.81	(20.6)

45° Union Elbow



Tube OD in.	Ordering Number
1/4	6LV-4MW-5
3/8	6LV-6MW-5
1/2	6LV-8MW-5

Union Tee



Tube OD	Ordering Number
Din	nensions, in.
1/8	6LV-2MW-3
1/4	6LV-4MW-3
3/8	6LV-6MW-3
1/2	6LV-8MW-3
Dim	ensions, mm
6	6LV-6MMW-3
8	6LV-8MMW-3
10	6LV-10MMW-3
12	6LV-12MMW-3

Micro-Fit Weld Fittings

Micro-Fit (Miniature Tube Butt Weld) Fittings

Extended Branch Leg Union Tee



Tube OD in.	Ordering Number
1/4	6LV-4MW-3-03446

Extended Run Leg Union Tee



Tube OD in.	Ordering Number
1/4	6LV-4MW-3-03921

Reducing Tee



Large Tube OD	Small Tube OD	Ordering Number	
	Din	nensions, in.	
3/8	1/4	6LV-6MW-3-6-4	
1/2	1/4	6LV-8MW-3-8-4	
1/2	3/8	6LV-8MW-3-8-6	
	Dimensions, mm		
10	6	6LV-10MMW-3-10M-6M	
12	6	6LV-12MMW-3-12M-6M	
12	8	6LV-12MMW-3-12M-8M	



Tube OD	Ordering Number
Din	nensions, in.
1/8	6LV-2MW-4
1/4	6LV-4MW-4
3/8	6LV-6MW-4
1/2	6LV-8MW-4
Dim	ensions, mm
6	6LV-6MMW-4
8	6LV-8MMW-4
10	6LV-10MMW-4
12	6LV-12MMW-4

Tribow

Tube OD	Ordering Number
Dimensions, in.	
1/4	6LV-4MW-91
3/8	6LV-6MW-91
1/2	6LV-8MW-91
Dimensions, mm	
6	6LV-6MMW-91

This unique design has weld ends in three planes at 90° to each other. It permits greater flexibility in designing systems, especially where space is limited.

Micro-Fit Weld Fittings

Tube Fittings

See the Swagelok Gaugeable Tube Fittings and Adapter Fittings catalog, <u>MS-01-140</u>, for information.



Tubing Products



Swagelok offers a wide variety of tubing products. Contact your authorized Swagelok sales and service center or see this Swagelok catalog for more information:

Stainless Steel Seamless Tubing and Tube Support Systems, <u>MS-01-181</u>

Swagelok Welding System

The Swagelok orbital welding system provides precise gas tungsten arc welds (GTAW) for use with VCR metal gasket face seal fittings and Micro-Fit weld fittings, as well as a variety of other valves and fittings manufactured by Swagelok Company. This autogenous orbital welding system can reduce weld cycle time, improve weld consistency and quality, and help manage the total welding process. The Swagelok welding system is supported by a comprehensive package of equipment, training, accessories, and technical service.

For information on the Swagelok welding system, see the *Swagelok M200 Power Supply* catalog, <u>MS-02-342</u>.

Safe Product Selection When selecting a product, the total system design must be considered to ensure safe, trouble-free performance. Function, material compatibility, adequate ratings, proper installation, operation, and maintenance are the responsibilities of the system designer and user. The complete catalog contents must be reviewed to ensure that the system designer and user make a safe product selection.

A WARNING

Do not mix/interchange Swagelok products or components not governed by industrial design standards, including Swagelok tube fitting end connections, with those of other manufacturers.

Warranty Information

Swagelok products are backed by The Swagelok Limited Lifetime Warranty, <u>MS-13-123</u>. For a copy, visit swagelok.com or contact your authorized Swagelok sales and service center.



Micro-Fit, Swagelok, VCR-TM Swagelok Company @ 2002-2022 Swagelok Company Printed in U.S.A., AGS May 2022, RevF MS-13-150