Bellows-Sealed Metering Valves





BM Series

- Micrometer handle for precise, repeatable flow settings
- Working pressures up to 700 psig (48.2 bar)
- Temperatures up to 900°F (482°C)
- 316 stainless steel construction



Features

- Flow coefficients:
 - 0.019 with metering stem tip
 - 0.30 with regulating stem tip
- Micrometer handles measure stem position in 0.001 in. (0.025 mm) increments.
- Valves open to maximum flow in six turns.
- Slotted handle tops enable adjustments with a screwdriver.
- Panel and bottom mounting are standard.
- Swagelok® tube fitting, tube socket weld, tube butt weld, and Swagelok VCR® fitting end connections are available.

Handle dead stop protects Stainless steel actuator is needle tip from damage by hardened for strength and overtightening wear resistance Actuator backstop Actuator threads are protected enhances bellows life from system contaminants Ball and double-pin design ensures positive Lock screw locks stem retraction in flow settings¹ Precision-formed Gasket body-tometal bellows provides bellows seal shown; reliable service welded seal available


Technical Data

Body-to- Bellows Seal	Stem Tip	Stem Taper	C _v	Internal Volume in.3 (cm3)	Series
Gasket	Metering	3°	0.019	0.07 (1.1)	BMG
	Regulating	20°	0.30	0.11 (1.6)	BMRG
Welded	Metering	3°	0.019	0.07 (1.1)	BMW
	Regulating	20°	0.30	0.11 (1.6)	BMRW

① Multiple adjustments may be required for desired flow rate when the lock feature is used.

Metering stem tip shown; regulating stem tip available

Materials of Construction



	Component	Series	Material Grade/ASTM Specification		
1	Handle	A.II	Silver-mist chrome-plated 303 SS/A582		
	Set screw	All	Alloy steel/ANSI 18.3		
2	Bushing	All	303 SS/A582		
	Set screw	All	Alloy steel/ANSI 18.3		
3	Barrel	All	Silver-mist chrome-plated 303 SS/A582		
	Set screw	All	Alloy steel/ANSI 18.3		
4	Panel mount nut	All	316 SS/B783		
5	Bonnet nut	All	Silver-plated 316 SS/A479		
6	Bonnet	All	316 SS/A479		
	Lock screw	All	Alloy steel/ANSI 18.3		
7	Actuator	All	416 SS/A582		
	Actuator pins	All	420 SS/A276		
8	Bearing	All	420C SS		
9	Stem		316 SS/A479		
	Bellows	All	321 SS/A269		
	Weld ring		316 SS/A479		
10	Stem adapter	BMRG, BMRW	316 SS/A479		
11	Stem tip	All	Hard chrome-plated 316 SS/A479		
12	Gasket	BMG, BMRG	Silver-plated 316 SS/A580		
13	Body	All	316 SS/A479		
	Lubricants	All	Molybdenum disulfide-based dry film and paste		

Wetted components listed in italics.



Pressure-Temperature Ratings

Material	316 SS			
Series	BMW, BMRW	BMG, BMRG		
Temperature, °F (°C)	Working Pressure, psig (bar)			
-20 (-28) to 100 (37) 200 (93) 300 (148) 400 (204)	700 (48.2) 610 (42.0) 530 (36.5) 450 (31.0)	700 (48.2) 610 (42.0) 530 (36.5) 450 (31.0)		
500 (260) 600 (315) 650 (343) 700 (371)	375 (25.8) 300 (20.6) 260 (17.9) 230 (15.8)	375 (25.8) 300 (20.6) —		
750 (398) 800 (426) 850 (454) 900 (482)	200 (13.7) 160 (11.0) 130 (8.9) 100 (6.8)	- - - -		

Handle Temperature Gradient

When Valve Seat Is	Valve Handle Is			
600°F (315°C)	250°F (121°C)			
900°F (482°C)	325°F (162°C)			

Testing

Every BM series metering valve is helium leak tested to a maximum leak rate of 4×10^{-9} std cm³/s at the envelope and body seal.

Cleaning and Packaging

Swagelok BM series metering valves with VCR end connections are processed in accordance with Swagelok Special Cleaning and Packaging (SC-11) catalog, MS-06-63, to ensure compliance with product cleanliness requirements stated in ASTM G93 Level C.

Swagelok BM series metering valves with other end connections are processed in accordance with Swagelok Standard Cleaning and Packaging (SC-10) catalog, MS-06-62; special cleaning and packaging are available as an option.

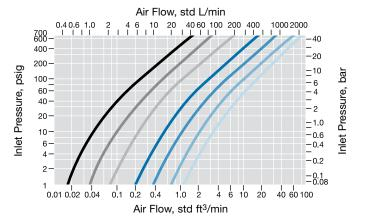
Oxygen Service Hazards

For more information about hazards and risks of oxygenenriched systems, refer to Oxygen System Safety technical report, MS-06-13.

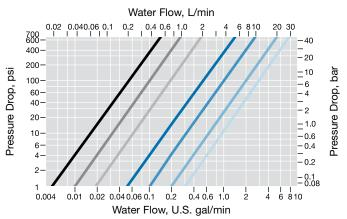
Flow Data at 70°F (20°C)



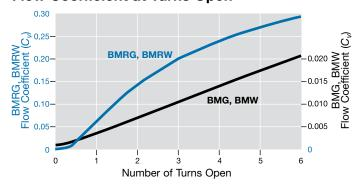
Air



Water



Flow Coefficient at Turns Open



Factory Flow Settings

BMG and BMW Series

With 10 psig (0.68 bar) inlet pressure and the flow rate from 10 to 15 cm³/min, the handle is set at 0. BMG and BMW series valves are not intended for shutoff service.

BMRG and BMRW Series

Following a helium leak test of the valve seat to a maximum leak rate of 7×10^{-7} std cm³/s, the handle is set at 0. BMRW series valves are not recommended for shutoff above 600°F (315°C).



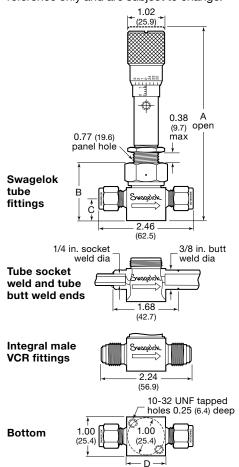
⚠ To increase service life, ensure proper valve performance, and prevent leakage, apply only as much torque as is required to achieve positive shutoff in valves rated for shutoff service.



Ordering Information and Dimensions

Select an ordering number.

Dimensions, in inches (millimeters), are for reference only and are subject to change.



End Connections			Ordering	Dimensions, in. (mm)				
Туре	Size	Series	Number	Orifice	Α	В	С	D
Fractional Swagelok tube fitting	1/4 in.	BMG	SS-4BMG	0.057 (1.4)	5.24 (133)	1.45		
		BMRG	SS-4BMRG	0.166 (4.2)	5.22 (133)	(36.8)	0.56	1.06
		BMW	SS-4BMW	0.057 (1.4)	5.17 (131)	1.42 (36.1)	(14.2)	(26.9)
		BMRW	SS-4BMRW	0.166 (4.2)	5.15 (131)			
Metric Swagelok tube fitting	6 mm	BMG	SS-6BMG-MM	0.057 (1.4)	5.24 (133)	1.45 (36.8)	0.56 (14.2)	1.06 (26.9)
		BMRG	SS-6BMRG-MM	0.166 (4.2)	5.22 (133)			
		BMW	SS-6BMW-MM	0.057 (1.4)	5.17 (131)	1.42 (36.1)		
		BMRW	SS-6BMRW-MM	0.166 (4.2)	5.15 (131)			
Tube socket and tube butt weld	1/4 in. and 3/8 in.	BMG	SS-4BMG-TW	0.057 (1.4)	5.24 (133)	1.45 (36.8)	0.56 (14.2)	1.00 (25.4)
		BMRG	SS-4BMRG-TW	0.166 (4.2)	5.22 (133)			
		BMW	SS-4BMW-TW	0.057 (1.4)	5.17 (131)	1.42 (36.1)		
		BMRW	SS-4BMRW-TW	0.166 (4.2)	5.15 (131)			
Integral male VCR fitting	1/4 in	BMG	SS-4BMG-VCR	0.057 (1.4)	5.24 (133)	1.45 (36.8)		
		BMRG	SS-4BMRG-VCR	0.166 (4.2)	5.22 (133)			1.00 (25.4)
		BMW	SS-4BMW-VCR	0.057 (1.4)	5.17 (131)	1.42		
		BMRW	SS-4BMRW-VCR	0.166 (4.2)	5.15 (131)	(36.1)		

Dimensions shown with Swagelok tube fitting nuts finger-tight.

Special Cleaning and Packaging (SC-11)

Swagelok BM series metering valves with VCR end connections are processed in accordance with Swagelok *Special Cleaning and Packaging (SC-11)* catalog, MS-06-63, to ensure compliance with product cleanliness requirements stated in ASTM G93 Level C.

To order special cleaning and packaging for BM series valves with other end connections, add **-SC11** to the valve ordering number.

Example: SS-4BMG-SC11

Welded Female VCR Face Seal Fittings

Example: SS-4BMG-V51

- Factory welded to valves with tube butt weld end connections
- 316 SS fittings on stainless steel valves To order, add a designator to the ordering

To order, add a designator to the ordering number for a valve with fractional Swagelok tube fitting end connections.

Designator	Overall Length in. (mm)
-V51	2.76 (70.1)
-V16	4.60 (117)
	-V51

Brass Valves

Many BM series valves are available in brass. BMW and BMRW series valves are not available in brass. Contact your authorized Swagelok sales and service representative for more information.

Maintenance Kits

Bellows, stem tip/adapter, and gasket kits are available for BMG and BMRG series valves. See the Swagelok *Bellows-Sealed Valve Maintenance Kits* catalog, MS-02-66.

Swagelok, VCR-TM Swagelok Company

⚠ WARNING

Do not mix/interchange Swagelok products or components not governed by industrial design standards, including Swagelok tube fitting end connections, with those of other manufacturers.

Warranty Information

Swagelok products are backed by The Swagelok Limited Lifetime Warranty. For a copy, visit swagelok.com or contact your authorized Swagelok representative.

Safe Product Selection

When selecting a product, the total system design must be considered to ensure safe, trouble-free performance. Function, material compatibility, adequate ratings, proper installation, operation, and maintenance are the responsibilities of the system designer and user.



